Investment Update

The LCP Monthly Brief – January 2024



Equities

Global equity markets rose by 1.3% (in local currency terms) in January. This follows on from a strong end to 2023 for equity markets with the index closing the month close to all-time highs.

The positive returns has been fuelled by strong earnings performance from many of the US' largest companies, with increasing Al demand proving a stimulus for further growth in equity markets.

Bonds

Yields rose modestly in January partially rebounding after a sharp fall in Q4 2023. The ECB kept interest rates unchanged for the third meeting in a row. The attitude from the ECB and Christine Lagarde, remains the same as it ended 2023, indicating that by maintaining the current interest rates for a "sufficiently long duration" will help to bring inflation closer to its 2% target.

Long-dated core Eurozone bond prices fell by 2.4% over the month, with the yield on the AAA Eurozone 15+ Year Index rising to 2.5% by monthend. Prices decreased by 1.5% on the Euro Broad Sovereign 10+ Year Index, with its yield increasing to 3.2% by month-end.

Annuity Prices

Annuity prices decreased over the month of January. All annuity rates are 5-year guaranteed and single life.

Sample DB Scheme

The funding level of our sample DB scheme increased by 0.6% over the month with an increase in its assets and a decrease in its liabilities (calculated using an MFS proxy).

Sample DC Scheme

Our Higher and Medium Risk DC strategies posted positive returns over the month, with the Pension Purchase Strategy falling in value over the month.

All returns are in € terms	Jan' 24	3 Months	YTD	1 Year	3 Years	5 Years	10 Years
All returns are in e terms	%	%	%	%	% pa	% pa	% pa
Equities							
FTSE World	2.6	12.9	2.6	16.9	12.1	12.7	11.8
FTSE World (€ Hedged)	1.3	13.8	1.3	16.2	8.4	11.5	10.1
FTSE Eurozone	2.1	13.9	2.1	11.6	10.3	9.4	9.7
FTSE World ex Eurozone	2.7	12.8	2.7	17.4	12.3	13.1	12.3
FTSE North America	3.3	13.2	3.3	20.5	14.3	15.3	14.6
FTSE Emerging Markets	-1.9	4.0	-1.9	-1.7	-1.8	3.5	6.2
Bonds							
Euro Sovereign AAA (15+ yr)	-2.4	13.3	-2.4	0.1	-13.6	-5.6	0.9
Euro Broad Sovereign (10+ yr)	-1.5	12.5	-1.5	3.8	-11.4	-2.9	1.9
Euro Inflation Linked	-0.5	4.6	-0.5	0.9	-5.3	-1.3	0.4
Euro Corporate (5+ yr)	-0.1	8.0	-0.1	7.3	-4.7	-0.5	1.6
Other							
Commodities	4.5	-2.7	4.5	0.1	19.0	7.8	-3.0
Fund of Hedge Funds	0.7	2.0	0.7	5.8	5.0	6.1	3.9
€/\$	-1.7	2.6	-1.7	-0.1	-3.7	-1.1	-2.2
€/£	-1.6	-2.0	-1.6	-3.2	-1.2	-0.5	0.4

Bond Index Yields	Dec'23 %	Jan' 24 %	Change %
iBoxx Euro Sovereign AAA (15+ yr)	2.30	2.45	+0.15
iBoxx Euro Broad Sovereign (10+ yr)	3.02	3.16	+0.13
iBoxx Euro Corporates (5+ yr)	3.49	3.56	+0.06

	Cost of a	Change in annuity prices						
	€10k Pension	Jan-24 %	3 months %	YTD %	1 year %	3 year % pa	5 year % pa	10 Year % pa
Annuity cost - 65 year old; no increases	€185k	-1.6%	9.4%	-1.6%	-0.8%	-11.6%	-4.3%	-0.6%
Annuity cost - 65 year old; 2% increases	€234k	-1.8%	10.8%	-1.8%	-0.9%	-13.1%	-4.9%	-0.6%
Annuity cost - 65 year old; CPI max 4%	€262k	-1.9%	11.3%	-1.9%	-0.9%	12.7%	-5.0%	-0.6%

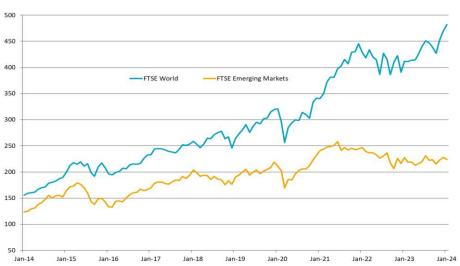
Sample Pension Schemes	Jan-24	3 Months	Year to Date	1 Year	3 Years	5 Years
	%	%	%	%	% pa	% pa
DB Schemes						
Assets	0.3	11.9	8.0	8.0	-0.3	3.8
Liabilities	-0.3	4.8	4.9	4.9	-0.9	2.4
Change in Funding Level	0.6	6.8	2.9	2.9	0.6	1.4
DC Schemes						
High Risk Strategy	1.5	9.7	9.9	9.9	6.3	7.6
Medium Risk Strategy	0.4	10.9	7.6	7.6	0.6	4.1
Pension Purchase Strategy	-1.7	10.2	0.5	0.5	-10.1	-4.1

Investment Update

The LCP Monthly Brief – January 2024



Equity Market Performance



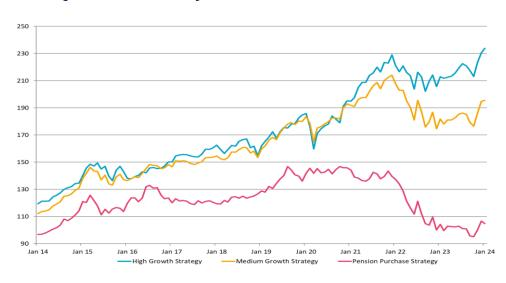
Historical Bond Yields



Sample DB Funding Level Progression (MFS Proxy Basis)



Sample DC Scheme Performance



Investment Update

LCP Investment Resources Available

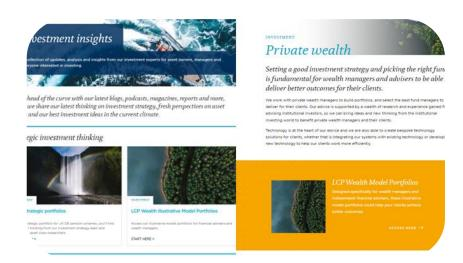




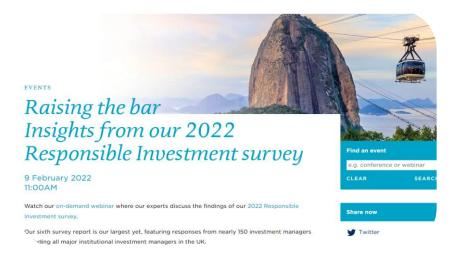




LCP Vista



LCP Investment Insights



LCP RI Survey

This generic note should not be relied upon for detailed advice or taken as an authoritative statement of the law. If you would like any assistance or further information on the contents of this generic note, please contact the partner who normally advises you.

All rights to this document are reserved to Lane Clark & Peacock Ireland Limited ("LCP"). This document may be reproduced in whole or in part, provided prominent acknowledgement of the source is given.

We accept no liability to anyone to whom this document has been provided (with or without our consent). Lane Clark & Peacock Ireland Limited is registered in Ireland with registered number 337796 at Office 2, Grand Canal Wharf, South Dock Road, Dublin 4.